



## PCR Assay for L. monocytogenes

The BAX® System X5 offers the same fast, accurate, easy-to-use pathogen detection solution that customers have come to expect from the BAX® System method, but in a smaller, lightweight footprint. This PCR assay detects *Listeria monocytogenes* from a wide variety of enriched samples (meats, seafood products, dairy products, fruits and vegetables) using automated sample preparation in the Hygiena™ Thermal Block and automated amplification and detection in the BAX® System X5 instrument.





#### **Features & Benefits:**

- Clear yes-or-no results in as little as 30 hours for select food and environmental samples
- Carefully designed primers target specific genetic sequences possessed only by the target organisms
- · Validated to perform as well or better than standard reference methods
- Minimal components and simplified workflows to maximize efficiency and ease-of-use
- Compatible with many other BAX® System X5 assays for efficient processing
- Included internal controls to validate results even in absence of target
- Flexible protocols available to meet your unique workflows

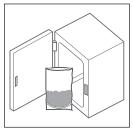


QUA 18/05 - 07/08 Alternative Analytical Methods for Agribusiness http://nf-validation.afnor.org/en

### **Validations, Certifications and Adoptions:**

- AOAC Research Institute Performance Tested Method<sup>SM</sup> #070202 Validated on ground beef, ground pork, ground chicken, ground turkey, deli turkey, frankfurters, pepperoni, fish sticks, surimi, langostinos, smoked salmon, ice cream, milk (2%), yogurt, queso fresco cheese, cabbage slaw, peas, spinach, strawberries, apple juice, orange juice and plastic environmental surfaces
- NF VALIDATION certificate granted by AFNOR Certification QUA 18/05-07/08 - Certified according to AFNOR validation rules for meat, seafood, dairy, vegetables and environmental samples.

# **BAX® System Protocol**




Enrich Samples.



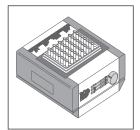
Create rack file and warm up cycler.



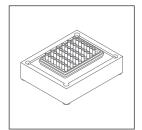
Mix protease, Lysing Agent 2, and lysis buffer. Transfer 200uL of solution to cluster tubes.



Transfer 5 µL sample enrichment to cluster tubes.




Place samples on automated thermal block for lysis and cooling.



Transfer 50  $\mu$ L of lysed sample to PCR tubes in cooling block.



Place sealed PCR tubes in cycler and immediately click "NEXT" to run program.



Review results.

### **Related Products**

### BAX® System X5 PCR Assay for Salmonella

Detects Salmonella species from standard enrichments of a variety of food and environmental samples with the same accurate and reliable DNA-based pathogen detection as the BAX® System Q7 with a smaller footprint.

### BAX® System X5 PCR Assay for E. coli O157:H7

Detects *E. coli* O157:H7 from a wide variety of enriched samples (meats, vegetables, fruits and raw milk) with the same accurate and reliable DNA-based pathogen detection as the BAX® System Q7 with a smaller footprint.

### BAX® System X5 PCR Assay for Genus Listeria

Detects *Listeria* species from a wide variety of enriched samples (ready-to-eat meats, vegetables, cheese and environmental surfaces) with the same accurate and reliable DNA-based pathogen detection as the BAX® System Q7 with a smaller footprint.

Hygiena Product Code	Legacy Order Code	Description	Quantity
KIT2025	D15407187	BAX® System X5 PCR Assay for Salmonella	64 per kit
KIT2022	D15407214	BAX® System X5 PCR Assay for E. coli O157:H7	64 per kit
KIT2024	D15407193	BAX <sup>®</sup> System X5 PCR Assay for Genus <i>Listeria</i>	64 per kit

### Distribué par :

Z.A de Gesvrine - 4 rue Képler - B.P.4125 44241 La Chapelle-sur-Erdre Cedex - France t.:+33 (0)2 40 93 53 53 | f.:+33 (0)2 40 93 41 00 commercial@humeau.com

